

# 2023 Blood Lead Surveillance Report

LEAD AND HEALTHY HOMES PROGRAM

#### 2023 Blood Lead Surveillance Report

Minnesota Department of Health Lead and Healthy Homes Program PO Box 64975 St. Paul, MN 55164-0975 651-201-4620 health.asbestos-lead@state.mn.us www.health.state.mn.us

As requested by Minnesota Statutes 3.197: This report cost approximately \$5,000 to prepare, including staff time, printing and mailing expenses. Funding for the creation of this report was provided by the Centers for Disease Control and Prevention (CDC) Childhood Lead Poisoning Prevention Grant CDC-RFA-EH21-2101.

Upon request, this material will be made available in an alternative format such as large print, Braille or audio recording.

# Contents

Acronyms and Abbreviations1
Executive Summary 2
Lead Exposure
Lead in Drinking Water
Take-Home Lead Exposure4
WanaBana Recall5
Elevated Blood Lead Levels
State Blood Lead Guidelines
Childhood Blood Lead Screening Guidelines6
Childhood Blood Lead Case Management Guidelines7
Blood Lead Screening Guidelines for Pregnant Women7
Childhood Blood Lead Clinical Treatment Guidelines7
Data Collection
Lead Testing
The Minnesota Blood Lead Database
Statewide Surveillance Data
Childhood Blood Lead Screening 10
Elevated Blood Lead Levels in Children11
Geographic Variability in Elevated Blood Lead Levels
Demographics
Special Populations: Medicaid Enrolled Children15
Special Populations: Refugee Children16
Case Management
Follow-up Testing
Environmental Risk Assessments18
Adults
Evaluation of Data and LHHP
Completeness of Data
Timing of Data

#### 2023 BLOOD LEAD SURVEILLANCE REPORT

0	ther Resources Available from LHHP	. 24
	M-CLEAN	. 25
	Lead Hazard Reduction Grant	. 25
	Swab Team Services Grants	. 25
	Healthy Homes Information	. 26
	Further Lead Information	. 26

# Acronyms and Abbreviations

ABLES	Adult Blood Lead Epidemiology and Surveillance Program
BLIS	Blood Lead Information System
BLL	Blood Lead Level (mcg/dL)
CDC	Centers for Disease Control and Prevention
DHS	
	Minnesota Department of Human Services
DLI	Minnesota Department of Labor and Industry
EBLL	Elevated Blood Lead Level
EPA	Environmental Protection Agency
EPSDT	Medicaid's Early and Periodic Screening, Diagnosis, and Treatment Program
ESNDC	East Side Neighborhood Development Company
FDA	U.S. Food and Drug Administration
IDEPC	Division of Infectious Disease Epidemiology, Prevention, and Control
IQ	Intelligence Quotient
HUD	U.S. Department of Housing and Urban Development
LHHP	MDH Lead and Healthy Homes Program
M-CLEAN	Minnesota Collaborative Lead Education and Assessment Network
MA	Minnesota Medical Assistance, Minnesota's Medicaid program
mcg/dL	Micrograms of lead per deciliter of whole blood
MDA	Minnesota Department of Agriculture
MDE	Minnesota Department of Education
MDH	Minnesota Department of Health
MEDSS	Minnesota Electronic Disease Surveillance System
MN	Minnesota
MNCare	MinnesotaCare, a public health care program for Minnesotans with low incomes
NIOSH	National Institute for Occupational Safety and Health
ppb	Parts per Billion
SPRCPH	St. Paul-Ramsey County Public Health
U.S.	United States

## **Executive Summary**

This 2023 Blood Lead Surveillance Report describes the activities of the Minnesota Department of Health (MDH) Lead and Healthy Homes Program (LHHP) and the data analysis from the MDH blood lead database for the 2023 calendar year. The annual report contains a description of the trends in lead testing and elevated blood lead levels (EBLLs) in Minnesota.

In 2023, about 91,000 Minnesota children received at least one blood lead test. Of these, 718 (under 1%) were found to have an EBLL. This number has been decreasing over the past decades, however, some populations and areas in Minnesota have much higher proportions of EBLLs than others.

Childhood blood lead screening in Minnesota has generally improved since 2000. Approximately 80% of children born in 2020 were tested at least once prior to their third birthday in 2023, compared to 42% of those born in 2000. However, further increases in the percentage tested have not been seen since the 80% point was first reached by children born in 2008. In addition, just 35% of children born in 2020 received blood lead tests at both one and two years of age.

Once a child is detected as potentially having an EBLL (5+ mcg/dL) through a screening test, a diagnostic follow-up test is recommended. In 2023, 74% of children with an elevated screening test received a follow-up test within the recommended time period. Local public health agencies provide case management services, ranging from educational mailings to home visits, to all children with EBLLs. If a child's blood lead level is confirmed to be elevated via a venous blood test, an environmental risk assessment of the child's residence by a licensed risk assessor is mandated. In 2023, there were 500 newly identified children with venous blood lead levels to trigger an environmental risk assessment. Risk assessments identified lead-based paint and lead contaminated dust hazards in the homes of most of these children. The statutory definition of an EBLL was lowered to 3.5+ mcg/dL in 2023; program guidelines are being revised by a multi-disciplinary workgroup to implement this new level.

In addition to childhood lead exposure, adults can also be exposed to lead. Most adult lead exposures are occupational. In 2023, 962 Minnesota adults were found to have EBLLs. Common industries where workers were exposed in 2023 included secondary smelting, sporting and athletic goods manufacturing (including fishing sinker manufacturing), and small arms ammunition manufacturing.

Lead exposure surveillance through the Minnesota Blood Lead Information System enables the identification and response to lead exposures as well as monitoring of trends and patterns in the population. MDH also contributes to regional and national efforts to formulate strategies for identifying and preventing exposure to lead. MDH currently receives funding from state and federal sources, including funds from the Centers for Disease Control and Prevention (CDC) to support these activities. Ongoing investment is necessary to maintain data collection, entry, analysis, and quality assurance.

# Lead Exposure

Although the toxicity of lead has been known for thousands of years, lead remains one of the most common environmental hazards for children. There are many sources of lead exposure, such as soil contaminated from years of leaded gasoline use, lead dust accidentally brought home from parents' workplaces and hobby areas, lead in plumbing, and some imported products and traditional remedies. However, deteriorated lead paint in homes remains the main source of lead exposure for U.S. children today. As lead paint deteriorates, it creates fine dust that is identical in appearance to ordinary house dust. Although lead paint was banned for residential use in 1978, many older homes still contain lead paint. It is estimated that nearly one million homes throughout Minnesota still have lead paint.

Elevated levels of blood lead occurring during the first years of life may not produce symptoms until the children enter school and display learning difficulties, reduction in IQ, or behavior problems.

Children less than six years old are most vulnerable to lead's toxicity due to their growing bodies, nutritional needs, mouthing behavior, and time spent on the floor. Pregnant people and the developing fetus are also at increased risk because lead easily passes through the placenta to the fetus. The changing nutritional needs of the mother may also cause the release of lead stored in bone. Certain populations are also at increased risk of lead exposure. For example, children enrolled in medical assistance programs are more likely to live in old, poorly maintained housing, which is more likely to contain lead paint hazards (CDC, Recommendations for Blood Lead Screening of Medicaid-Eligible Children Aged 1-5 Years: and Updated Approach to Targeting a Group at High Risk, 2009). Refugees arriving in Minnesota have also been found to be at increased risk for EBLLs, potentially due to lead exposure prior to their arrival (Zabel, Smith, & O'Fallon, 2008). Lead exposure is an important environmental justice concern, as it has a disproportionate impact on certain populations.

### Lead in Drinking Water

While lead-based paint remains the most common source of lead exposure for children in Minnesota with EBLLs, lead in drinking water is more likely to create a lower-level exposure for a larger population (Zartarian, Xue, Tornero-Velez, & Brown, 2017). Efforts toward reducing lead in drinking water are therefore a means of primary prevention of lead exposure.

MDH regulates public water systems by:

- Enforcing the Safe Drinking Water Act Lead and Copper Rule and the 2021 Lead and Copper Rule Revisions, found at <u>Revised Lead and Copper Rule (https://www.epa.gov/groundwater-and-drinking-water/revised-lead-and-copper-rule)</u>
- Approving public water systems' corrosion control treatment plans
- Testing public water supplies for lead: water systems must take action to reduce lead when testing shows the presence of lead above 15 parts per billion (ppb) in more than 10% of their compliance samples. Community water systems include their lead results in their annual <u>Consumer Confidence Report (https://mnccr.web.health.state.mn.us/index.faces)</u>

 Providing grants and loans to water systems to assist with lead service line inventory and replacement <u>Lead Service Line Replacement Program Facts</u> (<u>https://www.health.state.mn.us/communities/environment/water/lslrprogram.html</u>)

Public schools and childcare centers in Minnesota are also required to test for lead and take action to reduce lead when lead is found in drinking water at 5 ppb or higher. MDH provides education and outreach to these facilities by:

- Providing a Model Plan which tells facilities how to test, remediate, and communicate required actions
- Offering a voluntary, free, lead in drinking water testing program for eligible schools and all licensed childcare providers
- Offering a grant to support remediation activities for schools and childcare centers when lead remediation is required

Additional information is documented in <u>Reducing Children's Exposure to Lead in Drinking</u> <u>Water</u>

(https://www.health.state.mn.us/communities/environment/water/docs/contaminants/lead.p df) and Drinking Water in Schools, Child Care and Head Start Programs (https://www.health.state.mn.us/communities/environment/water/schools/index.html).

Lead is not typically found in water coming from private wells, however, lead may enter drinking water as it passes through plumbing containing lead materials such as lead solder, lead service lines, brass, or other lead pipes. It is therefore recommended that private well owners and users test their water at least once for lead. Additional information can be found at <u>Lead in Well Water Systems</u>

(https://www.health.state.mn.us/communities/environment/water/wells/waterquality/lead.ht ml).

## Take-Home Lead Exposure

Lead dust from workplaces can attach onto clothes, shoes, hair, and skin, where it can leave a trail and transfer to vehicles, carpets, floors, and furniture. Lead dust can also attach onto personal items such as watches, water bottles, phones, lunch boxes, and bags. Once inside vehicles or homes, other household members can become exposed to the lead dust. Lead carried home from a workplace or hobby is known as take-home lead.

In February 2023, MDH issued a news release urging children under 18 and pregnant people who lived with workers at the Federal Ammunition plant in Anoka to have their blood lead levels tested after four children were found to have take-home lead exposure from that facility. MDH also issued correction orders to Federal Ammunition requiring them to remediate the conditions at the facility that allowed lead to migrate from the facility. In response, Federal Ammunition took the following actions:

- Developed an MDH-approved lead dust surveillance plan that included regular communication with MDH
- Increased employee communication and training

- Made facility modifications, including setting up modular buildings as locker rooms and changing flooring material to be more easily cleanable
- Decreased likelihood of contamination in work spaces by banning personal items from work areas and providing uniforms and footwear
- Hired a lead abatement company to clean employee vehicles
- Presented to industry partners about their efforts to reduce take-home lead

No new cases of take-home lead exposure associated with Federal Ammunition have been identified since the corrective action plan was implemented.

Several other companies had single cases of children with take-home lead exposure affiliated with their facility. MDH communicated with each employer and required applicable corrective actions to stop take-home lead exposure.

### WanaBana Recall

The North Carolina Department of Health and Human Services identified a cluster of children with EBLLs who had consumed WanaBana brand apple cinnamon fruit puree pouches. Samples of this food item were collected in North Carolina and were determined to have extremely high levels of lead. On October 30, 2023, WanaBana USA recalled all lots of apple cinnamon fruit puree pouches, which had been available in Minnesota through multiple retailers including Amazon and Dollar Tree. Following this recall, the U.S. Food and Drug Administration (FDA) and the CDC issued nationwide public health advisories.

The Minnesota Department of Agriculture (MDA) collaborated closely with MDH during this investigation and served as a liaison with FDA. MDA conducted multiple rounds of recall effectiveness checks at Dollar Tree stores because recalled product was found on shelves at several locations. MDH's Infectious Disease Epidemiology, Prevention and Control Division also stayed in close communication with the Environmental Health Division throughout the investigation. They provided insight and expertise from their work on foodborne disease outbreaks.

The lead risk assessors at MDH and other assessing agencies in the state identified 10 total cases in Minnesota associated with the outbreak (see Environmental Risk Assessments, page 18). Five of the cases were confirmed and five were probable. Confirmed cases had an environmental risk assessment performed and all other likely sources of lead exposure were ruled out. Probable cases may have had other potential sources of lead exposure. The range of blood lead levels among cases in Minnesota was 5.2–36.5 mcg/dL. The age range was 10 months–3 years. Cases lived in seven different Minnesota counties.

Nationally, apple cinnamon fruit puree pouches were linked to over 500 cases of lead exposure. FDA determined that the source of the lead was lead chromate contamination of cinnamon obtained in Ecuador. Since this investigation, FDA has conducted enhanced surveillance of cinnamon, resulting in multiple cinnamon recalls in 2024. Lead risk assessors in Minnesota continue to test food products in homes of children with EBLLs, in addition to other potential lead sources like paint, soil, and water.

# **Elevated Blood Lead Levels**

In May of 2021, the federal Lead Exposure and Prevention Advisory Committee voted in favor of lowering the reference level for an EBLL from 5 micrograms of lead per deciliter whole blood (mcg/dL) to 3.5 mcg/dL, and the updated value was adopted by the CDC. Effective as of July 1, 2023, Minnesota Statutes 144.9501, Subd. 9 was updated to reflect the same change in reference value, from 5 mcg/dL to 3.5 mcg/dL. At the time of writing, however, Minnesota case management guidelines are being updated to reflect the lowered reference value. In the meantime, health care providers have been encouraged to use their discretion to confirm capillary blood lead levels (BLLs) between 3.5–5 mcg/dL with a venous test if they feel it to be beneficial to their patients.

The reference value is based on the 97.5th percentile of the blood lead distribution among U.S. children ages 1–5 years. CDC acknowledges that the reference value "is a screening tool to identify children with higher levels of lead in their blood compared with most children. The reference value is not health-based and is not a regulatory standard (CDC, Blood Lead Reference Value, 2021)." CDC also recognizes that there is no safe level of exposure to lead, and the effects of lead exposure appear to be irreversible. Therefore, primary prevention, or preventing lead exposure before it can start, is crucial.

Minnesota Statutes 144.9504 mandates environmental interventions for venous blood lead levels of 5 mcg/dL or greater in children less than 18 years old and in pregnant people. For levels of 3.5 mcg/dL or greater, local public health nurses will work with families to bring down elevated lead levels once the case management guidelines are updated. For most children and adults exposed to lead, identification and elimination of the source of lead is the primary intervention.

# **State Blood Lead Guidelines**

MDH has a set of four guidelines available for lead: Childhood Blood Lead Case Management, Blood Lead Screening for Pregnant Women, Childhood Blood Lead Screening, and Childhood Blood Lead Clinical Treatment, which may be found at <u>MDH Blood Lead Level Guidelines</u> (<u>https://www.health.state.mn.us/communities/environment/lead/prof/guidelines.html</u>). Each of these guidelines was developed based on research and feedback from a multi-disciplinary workgroup. These guidelines are intended to establish standardized screening practices and minimum levels of care for providing services to children. However, local health departments that have greater resources available may wish to take a more rigorous approach to case management.

## Childhood Blood Lead Screening Guidelines

### **REVISED DECEMBER 2022**

The Childhood Blood Lead Screening Guidelines represent a set of best practices and recommendations for health care providers, local public health, and other individuals or organizations in identifying which children should receive a blood lead test. These guidelines were first released in 2000. They were revised for a second time in 2022. These screening guidelines include both a three-page summary with testing recommendations and a lead risk

questionnaire, as well as a longer reference manual with additional information on blood lead testing and follow-up. The Childhood Blood Lead Screening Guidelines now recommend:

- Universal blood lead testing for all children in Minnesota at both 12 and 24 months of age, and
- Targeted blood lead testing for children ages 25 months through 17 years.

## Childhood Blood Lead Case Management Guidelines

### **REVISED DECEMBER 2017**

The Case Management Guidelines represent a set of best practices and recommendations for case managers working with children exposed to lead. They are directed at local public health agencies and work in concert with the MDH Blood Lead Screening Guidelines for Minnesota to identify and manage lead exposure in children. A qualified case manager should oversee the treatment and recovery of each child and ensure that steps are taken to prevent further exposure of the child to potential sources of lead. Appropriate steps are presented for both capillary and venous test results, as well as information on the case manager's role, environmental risk assessments, home visits, sources of lead, referrals, and resources. The guidelines include both a two-page summary document for a quick verification of intervention recommendations for each blood lead level and a longer reference manual with additional information and relevant resources. These guidelines were first released in 2001 and last updated in 2017. A new revision is expected to be released in late 2024.

### **Blood Lead Screening Guidelines for Pregnant Women**

#### **REVISED AUGUST 2015**

The Blood Lead Screening Guidelines for Pregnant Women in Minnesota are designed to assist health care providers in screening and testing pregnant and breastfeeding people for EBLLs. Not every pregnant or breastfeeding person is at risk for lead exposure, so a risk screening questionnaire should be used to decide whether testing is recommended. Examples of risk factors for lead exposure include occupational exposure of the mother or another household contact, remodeling a home containing lead paint, using non-commercial home remedies that contain lead, and pica behavior. Lead exposure during pregnancy is of particular concern because lead can be passed to the developing fetus during pregnancy or to the infant during breastfeeding. These guidelines, last updated in 2015, serve to ensure that both women and their children receive proper interventions and treatment to reduce lead exposure.

## Childhood Blood Lead Clinical Treatment Guidelines

#### **REVISED OCTOBER 2019**

The Childhood Blood Lead Clinical Treatment Guidelines are designed to assist health care providers in following up with patients with EBLLs. The clinical treatment guidelines recommend engaging families through education for all blood lead levels. Additional diagnostic tests and interventions, such as developmental assessments, iron studies, radiographs, additional bloodwork, and chelation therapy, are recommended at different levels of EBLLs. These treatment guidelines include both a two-page summary and a longer reference manual with additional information and resources. These guidelines were first released in 2001 and last updated in 2019. A new revision is expected to be released in late 2024.

# **Data Collection**

## Lead Testing

As of December 2022, state guidelines recommend universal blood lead testing for all children in Minnesota at both 12 and 24 months of age. Prior to this, targeted blood lead testing based on established risk factors was the recommendation. Because lead testing was neither universal nor randomly sampled, the historic data in this report are not generalizable to the population of children living in Minnesota. However, a large proportion of Minnesota children have historically been tested at least once prior to their third birthday. Of children born in 2020, 80% were tested at least once by their third birthday in 2023.

The blood specimens used in blood lead testing are drawn from either capillaries or veins. Tests on capillary blood are considered "screening" tests. They are drawn from a finger stick or heel stick, allowing them to be performed in a wide range of settings. While low (non-elevated) tests on capillary blood are considered accurate, Minnesota lead testing data suggest that about 60% of elevated capillary screening tests may be false positives (Wang, Rezania, Haugen, Baertlein, & Yendell, 2019). Therefore, a follow-up diagnostic test is needed to confirm an elevated capillary test. Venous specimens are drawn from a vein and are considered "diagnostic" because they are less prone to false positives than capillary tests, however, they can be more difficult to obtain. Venous tests are required to initiate an environmental investigation of an elevated lead result.

## The Minnesota Blood Lead Database

MDH maintains a blood lead database for tracking and monitoring trends in blood lead levels in adults and children in Minnesota. Laboratories submit results to the LHHP, as mandated by Minnesota Statutes 144.9502. These data are used to ensure that environmental and medical follow-up is provided to children with EBLLs and to identify groups with the highest risk of lead exposure. Data are also used to plan, develop, and implement primary prevention programs.

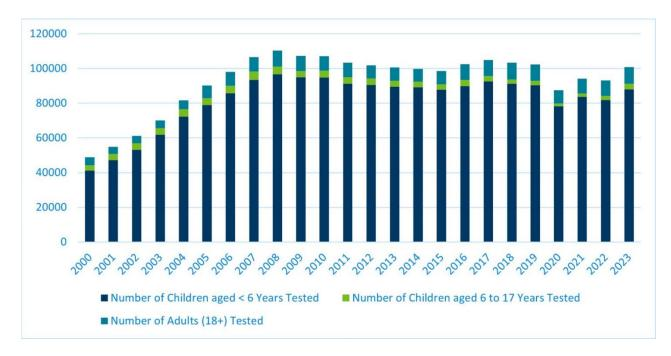
In November 2023, the blood lead database was migrated from the Blood Lead Information System (BLIS), a homegrown catalog created in the 1990s, to the Minnesota Electronic Disease Surveillance System (MEDSS), a Maven<sup>®</sup> platform. With the transition to MEDSS, several advantages were gained, including the ability to store and track variables such as pregnancy status, preferred language, and occupational data. MEDSS also allows local public health users direct access to data for their jurisdiction, eliminating process lag times that previously slowed the transfer of information from laboratories to MDH, then from MDH to local public health. The transition included the migration of over 2 million legacy records from BLIS.

## **Statewide Surveillance Data**

Statewide data are available starting from 1995. Data for years 2000–2022 are shown for historical context. The number of children tested for lead in Minnesota increased steadily from 2000 through 2008, decreased slightly over the next few years, and leveled off around 90,000 children tested annually. The COVID-19 pandemic had a significant impact on testing rates: from 2019 to 2020, there was a 16% drop in testing for children under 6 years. Testing rates have slowly been recovering; the number of children under 6 years tested in 2023 was just 3% lower than in 2019 (**Figure 1**).

Blood lead screening for older children (aged 6 to 17 years) and adults is much less common than for young children. Routine screening is not recommended for older children, who tend to only receive blood lead testing if a provider suspects the child may be lead-exposed. Risk factors for older children include recent immigration to the U.S. and lead-related hobbies. Individuals may also be tested if they appear to be symptomatic. In 2023, 3,202 children aged 6 to 17 years received a blood lead test.

Adults are tested for blood lead primarily if they are pregnant or at risk for occupational lead exposure. In many cases, this testing is part of routine medical monitoring programs implemented by their employers. In 2023, 9,681 adults (aged 18+) received a blood lead test.

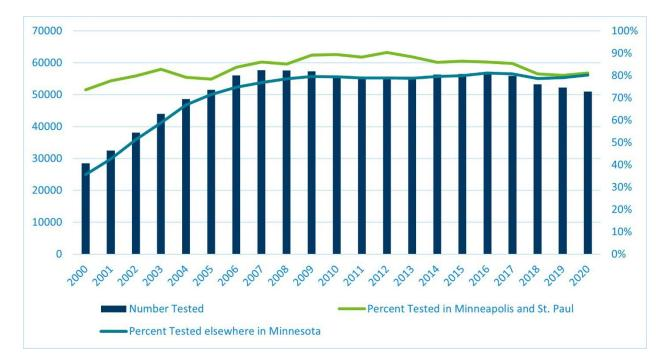


#### Figure 1. Number of Persons Blood Lead Tested by Year and Age Group, Minnesota, 2000–2023

# **Childhood Blood Lead Screening**

While Minnesota's blood lead screening guidelines prior to December 2022 recommended targeted rather than universal screening, the percentage of children tested has generally increased over time. To examine testing rates in children, a birth cohort approach can be useful. This approach looks at all children born in a given year and measures how many of these children receive blood lead screening at specific benchmarks. These benchmarks include the percent of children who receive at least one test by three years of age, the percent who receive a blood lead test around one year of age, the percent tested around two years of age, and the percent tested at both one year and two years of age.

The most recent birth cohort to have been observed for a full three years is children born in 2020. Among the 63,451 children born in 2020, 51,027 children (80%) statewide were tested at least once by age three years. Among children in Minneapolis and St. Paul, where universal screening has historically been recommended, 81% were tested at least once. Elsewhere in the state, 80% were tested at least once. (**Figure 2**) These percentages have converged in recent years. After a slight decline in testing for children born in 2018 and 2019, likely related to the effects of the COVID-19 pandemic, testing increased for children born in 2020. The number of births declined during 2016–2020, so the percentage of children tested increased or remained steady for years when the number of children tested decreased.



#### Figure 2. Number and Percent of Children Blood Lead Tested at Least Once by Age 3 Years, by Birth Cohort

Within the 2020 birth cohort, while 80% of children were tested at least once by age three, 69% were tested around one year of age (9 to 18 months), 46% were tested around two years of age (18 to 36 months), and only 35% were tested at both one and two years of age (**Figure 3**).



Figure 3. Children Tested at 1 Year and 2 Years of Age, by Birth Year

Two-year-old children are more mobile and interact with their environments differently than one-year-old children. This can change the risk for lead exposure between these ages, even if the child's house or other risk factors do not change. This is supported by MDH surveillance data: of children with an EBLL at age two years, 40% were tested and had a non-elevated test at one year of age. Therefore, the practice of not testing children at two years of age may lead to lead-exposed children going undetected.

Blood lead screening statistics are available by county at the <u>MDH Data Access Portal's</u> <u>Childhood Lead Exposure (https://data.web.health.state.mn.us/web/mndata/lead)</u> page.

# **Elevated Blood Lead Levels in Children**

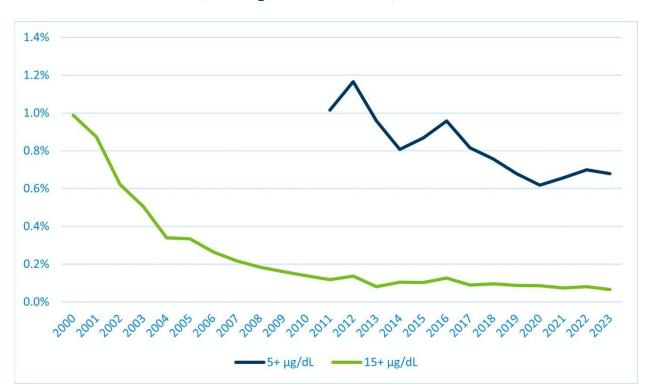
Trends in the prevalence of lead exposure in Minnesota children can be understood by examining trends in the number of children with detected EBLLs per year (**Figure 4**). The number of EBLL cases has continued to decrease in recent years. However, in 2023, there were still 575 Minnesota children who had confirmed blood lead levels of at least 5 mcg/dL, 55 of whom had confirmed blood lead levels of at least 15 mcg/dL. The highest confirmed blood lead level identified in a child from Minnesota in 2023 was 56.8 mcg/dL.







The surveillance definition of a confirmed EBLL is any elevated venous blood lead test result or any elevated capillary blood lead test result followed-up by a second elevated capillary test within 12 weeks (CDC, Standard Surveillance Definitions and Classifications, 2021). An unconfirmed EBLL is an elevated capillary blood lead test without a follow-up test. Elevated capillary tests that receive a non-elevated venous follow-up test within 12 weeks are excluded since these are likely to be false positive tests. The true number of children with EBLLs is likely somewhere between the total (confirmed and unconfirmed) count and the confirmed count. In 2023, for levels 5 mcg/dL or greater, this would be somewhere between 575 and 718. In 2023, 84,628 children were blood lead tested and 575 (0.7%) had a confirmed EBLL of 5 mcg/dL or greater while 55 (0.01%) had a confirmed EBLL of 15 mcg/dL or greater (**Figure 5**).

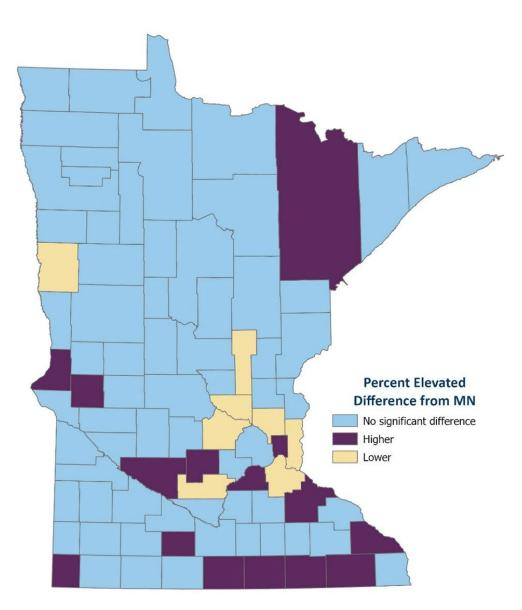


#### Figure 5. Percent of Children with Confirmed Elevated Blood Lead Levels by Year, Among Tested Children, 2000–2023

## Geographic Variability in Elevated Blood Lead Levels

While the percent of children with EBLLs among tested children has declined statewide, there remain geographic areas where higher percentages of children are found to have EBLLs. To estimate the percent EBLL at county and sub-county geographic scales, blood lead testing data for three birth cohort years (2018–2020) were compiled to increase estimate precision. Statewide, the percentage of children tested with a confirmed EBLL was 0.7%. At the county level, the percentage of children tested with confirmed EBLLs ranged from 0% to 5.7%. Counties with EBLL rates that were statistically significantly higher than the statewide percent EBLL were mostly found in the southern half of the state and included Ramsey County but not Hennepin County. Counties surrounding Ramsey and Hennepin Counties tended to have EBLL rates that were statistically lower than the statewide percent EBLL (Figure 6)

### Figure 6. Elevated Blood Lead Levels (5+ mcg/dL) by County, Among Children Born 2018–2020



The majority of high percent-EBLL census tracts are found in the cities of Minneapolis and St. Paul, but can also be found in rural areas of the state. Tracts with a higher percentage of EBLLs tend to have more houses built prior to 1950, a larger proportion of the population living in poverty, and a larger proportion of the population being persons of color than tracts with a lower percentage of EBLLs.

Additional county-level and tract-level data regarding blood lead testing and the distribution of EBLLs among Minnesota children are available on the <u>MDH Data Access Portal's Childhood Lead</u> <u>Exposure (https://data.web.health.state.mn.us/web/mndata/lead)</u> page.

## Demographics

The demographic indicators sex, race and ethnicity are collected by MDH with blood lead test results. While the reporting of sex and race with the results of a blood lead test is required under Minnesota Statutes 144.9502, MDH accepts records where these are reported as "Unknown." Data on sex tend to be mostly complete; race and ethnicity are often reported as "Unknown." This limits assessment of racial disparities in lead testing and lead exposure.

In 2023, blood lead test results for children aged less than six years were reported for 43,518 males, 41,060 females, and 50 persons for whom sex was not reported. The percentage of confirmed EBLLs was not significantly different between males and females (Table 1).

### Table 1. Summary of the Reported Demographic Characteristics of Children Aged < 6 Years Blood Lead Tested in 2023 and EBLL Cases (Confirmed ≥ 5 mcg/dL)

Demographic: Sex	Tested, n (%)	EBLL Cases, n	Percent EBLL	
Female	41,060 (49%)	266	0.6%	
Male	43,518 (51%)	309	0.7%	
Unknown	50 (0%)	0	0%	

Racial and ethnic disparities in the prevalence of lead poisoning have been shown in national data. A summary of 1999–2016 data from the National Health and Nutrition Examination Survey for U.S. children aged 1–5 years compared geometric mean BLLs among non-Hispanic Black children and non-Hispanic White children. While lead levels have been declining for all racial/ethnic groups over time, non-Hispanic Black children continue to show higher BLLs than non-Hispanic White children (Teye, et al., 2021). The gap has been declining over time, but continues to be statistically significant.

Individual race and ethnicity data reported with blood lead tests is too incomplete to provide reliable estimates of racial and ethnic disparities in Minnesota, but the LHHP is working to improve data completeness (see *Evaluation of data and LHHP* section of this report).

## Special Populations: Medicaid Enrolled Children

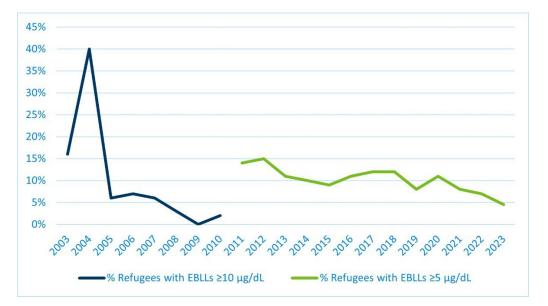
Nationally, children enrolled in Medicaid are more than twice as likely to have EBLLs as nonenrolled children (CDC, Blood Lead Levels in Children Aged 1-5 Years - United States, 1999-2010, 2013). However, this disparity may vary by state and the CDC has recommended that states develop screening plans consistent with their local risk patterns. A study of Minnesota blood lead surveillance data indicates that the disparity in EBLL prevalence between children enrolled in Minnesota's Medicaid programs – Medical Assistance (MA) and MinnesotaCare (MNCare) – and those not enrolled parallels the national disparity: of Minnesota children tested in 2022, 1.4% of children who had been enrolled in Medicaid had an EBLL, compared to 0.6% of non-enrolled children.

MA and MNCare's Early and Periodic Screening, Diagnosis, and Treatment (EPSDT) program requires that well-child visits include blood lead testing at both 12 and 24 months, however, compliance rates are unclear. The MDH LHHP and the Minnesota Department of Human

Services (DHS) have established a data sharing agreement to improve surveillance of blood lead screening and blood lead levels in the Medicaid-enrolled child population. The LHHP matches claims for blood lead tests completed for Medicaid-enrolled children to tests in the blood lead database biannually. For claims that cannot be matched to blood lead tests in the database, LHHP staff contact health care facilities to recover unreported results or determine other reasons why a billed test was not reported. Nearly 400 blood lead test results for Medicaid-enrolled children were recovered through the matching process in 2023. The LHHP has also begun to identify missed opportunities for blood lead testing in Medicaid-enrolled children – instances in which enrolled children visited a primary care provider around ages 12 or 24 months but did not receive a blood lead testing data specific to one clinic system. The LHHP developed an infographic including missed opportunity data along with other blood lead testing and outcome metrics. The local public health department then met with primary care clinicians from that clinic system to present the data and emphasize the importance of blood lead testing. The LHHP plans to expand these efforts to additional health care providers.

## Special Populations: Refugee Children

Refugees are persons who are forced to leave their home country because of disasters, war, or persecution. Refugees come to Minnesota with a special immigration status and may be at high risk for lead exposure in their country of origin as well as further exposure once they arrive in the United States. The percentage of EBLLs for refugees who receive a blood lead test is ten times higher than the percentage of EBLLs among Minnesota children in general (**Figure 7**). The Division of Infectious Disease Epidemiology, Prevention, and Control (IDEPC) at MDH collects demographic data on refugee children aged under 17 years entering the state who receive an initial health screening. The LHHP and IDEPC work together to match blood lead tests to refugee information and provide resources and prompt follow-up for refugees with elevated results.



### Figure 7. Elevated Blood Lead Levels (EBLLs) among Refugee Children who Received a Blood Lead Test

## **Case Management**

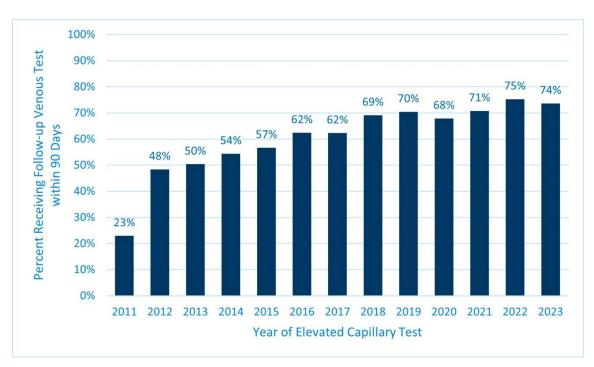
The LHHP provides technical assistance and coordinates with local public health agencies in the state of Minnesota to ensure case management services are available for children with blood lead levels greater than or equal to 5 mcg/dL. These activities include:

- Assuring case management activities and follow-up testing for children and pregnant people are performed in accordance with MDH guidelines,
- Providing educational materials in appropriate languages, to assist in communicating actions to prevent lead exposure,
- Coordinating communication and case management activities between health care providers and local lead case managers,
- Regular communication with lead risk assessors to assess progress on open lead cases and serving as a liaison between the lead risk assessors and local lead case managers.

## Follow-up Testing

MDH recommends follow-up tests for children with elevated blood lead screening tests. The period of time recommended for re-testing varies according to the initial blood level and the test type. Diagnostic venous testing is recommended for all capillary results of 5 mcg/dL or greater. Of the 805 Minnesota children whose first EBLL was a capillary test in 2023, 593 (74%) received a follow-up venous test within 90 days (**Figure 8**). This is a significant improvement over 2011, the first year in which follow-up venous testing for capillary results in the 5–9.9 mcg/dL range was recommended, when just 23% received follow-up tests within 90 days.

# Figure 8. Percent of Children with Initial Capillary Tests ≥ 5 mcg/dL Receiving a Follow-up Venous Test within 90 Days



Timely follow-up testing is important both for identifying cases so that public health responses can be initiated as well as detecting false-positive screening tests. Capillary tests, typically used for blood lead screening, are prone to false positive results. This can be due to contamination on a child's finger or other contamination during the testing and analysis process. A false positive test is defined as an elevated capillary test with a follow-up venous test result below 5 mcg/dL within 90 days. In 2023, 347 (59%) of the 593 initial elevated capillary tests that received a venous follow-up test within 90 days were false positives. This proportion is dependent on the prevalence of EBLLs in the population and is expected to increase as the prevalence decreases.

Healthcare providers can help prevent false positive capillary tests by thoroughly cleaning a child's finger prior to conducting a capillary test to remove any surface lead contamination. This should include thoroughly washing the child's hand with soap and water before drawing blood, wearing gloves, and blotting/discarding the initial drop of blood (CDC, Steps for Collecting Fingerstick Blood Samples in Micro-Vials for Lead Testing, 2021).

## **Environmental Risk Assessments**

For children found to have an EBLL, identifying and removing the source of lead exposure is a priority. Not only does this prevent further exposure to the child who has already been exposed, it also prevents other children from being exposed to that lead hazard. Until July 2021, Minnesota Statutes 144.9504 required assessing agencies to ensure that children with venous blood lead levels 15 mcg/dL or greater were provided risk assessment services to limit exposure to lead hazards. Risk assessments are performed by licensed lead risk assessors using documented methodologies.

As of July 1, 2021, changes and language were added to trigger in-home assessments for children up to age 18 with venous BLLs of 5 mcg/dL or greater. The changes additionally broadened the type of properties where lead risk assessments can be conducted and expanded the assessing agency's authority to order the responsible party to perform lead hazard reductions. Agencies currently performing assessments in Minnesota are MDH, the City of Minneapolis Health Department and St. Paul-Ramsey County Public Health. MDH conducts risk assessments for other assessing agencies outside of Minneapolis and Ramsey County through contractual agreements.

In 2023, there were 500 newly identified children with venous confirmed EBLLs ≥ 5 mcg/dL. Seventy-seven of these children lived in Minneapolis, 113 lived in Ramsey County, and 310 lived elsewhere in Minnesota. Through 2022, insufficient funding and staffing hindered most risk assessments for BLLs under 15 mcg/dL. In 2023, however, MDH ramped up staffing significantly. MDH attempted to coordinate risk assessments for 289 children who qualified in 2023, compared to 31 children (of 230 children outside of Minneapolis and Ramsey County) who qualified in 2022. For the combined assessing agencies in 2023, 33 residences included multiple children with newly identified venous EBLLs. In total there were 430 residences contacted for 479 qualifying children. For clarity, the following summary is presented in terms of children rather than residences.

Of the 479 qualifying children, 142 (30%) children received a lead risk assessment within 10 working days of the blood lead test being reported to MDH and 340 (71%) received an

assessment within 60 working days. The median number of working days between the EBLL being reported to MDH and the risk assessment was 13.5 days. Forty of the outstanding 139 children received environmental risks assessments; for the remaining 99 children, contact could not be established or families declined to have a risk assessment performed. This includes four children whose EBLLs had resolved prior to scheduling the assessment.

Lead hazards were identified for 307 of the 380 (81%) children who received environmental risk assessments, and many assessments identified multiple hazards. Lead-based paint and/or lead-contaminated indoor dust was identified as a possible source of lead exposure for 252 children. Indoor dust is commonly contaminated by deteriorating lead-based paint in the house, and is the main source of lead exposure for children in Minnesota. Laboratory analysis of soil samples identified lead soil hazards for 136 children; all but two also had paint/dust hazards identified during their assessments. Other sources of lead were identified in 60 assessments, including spices, keys, pottery/cookware, and sidewalk chalk. Take-home lead was suspected as the source of exposure for 11 children (see pages 4–5 of this report for additional information on take-home lead).

Not all types of potential hazards are tested during every risk assessment. For example, soil was not tested if there was no bare soil the child could have been exposed to or if snow coverage did not allow for soil sampling. The figures presented in **Table 2**, interpreted as 'ballpark' estimates, show that lead based paint and/or dust hazards are tested for most children (99% in this sample), and these hazards have traditionally been present for most children who receive an environmental risk assessment (252 of 380, 66%). Soil hazards are tested less frequently, with results reported for 212 of 380 (56%) children, but are commonly identified when soil is tested (identified for 136 children among 212 assessed, 64%). Other hazards are tested less regularly, but have been increasingly tested in recent years. In 2023, other sources of lead were tested for 96 (25%) of children who received a risk assessment.

# Table 2. Lead Hazards Assessed and Identified during Lead Risk Assessments forChildren, 2023 (n=380)

Lead Hazard Type	Tested	Hazard Identified, n (%)
Lead-based paint and/or lead-contaminated indoor dust	378	252 (67%)
Outdoor contaminated soil	212	136 (64%)
Contaminated drinking water	272	0 (0%)*
Other lead source	96	60 (63%)
Any hazard type	380	303 (80%)
Multiple hazard types <sup>+</sup>	354	138 (39%)

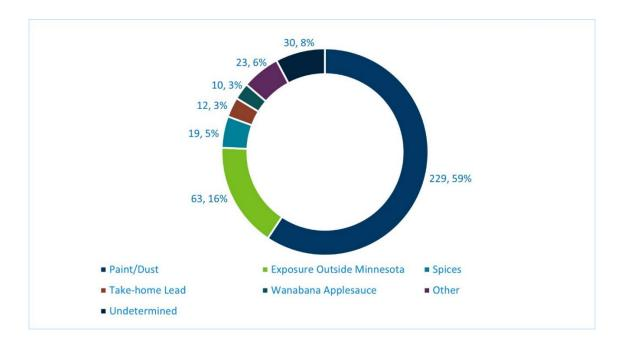
\*Hazards in drinking water are shown in the table according to the EPA action level of 15 ppb. A detectable level of lead was found for 64 children, however, the concentration of lead did not exceed 15 ppb for any of these children.

+Includes paint/indoor dust (as a single type), soil, water, and other.

Drinking water has not always been tested during risk assessments, but routine testing of drinking water was put into practice by MDH in 2023. Drinking water was tested during risk assessments for 272 children, but no tests were found to be above the Environmental Protection Agency (EPA) action level of 15 ppb for public water systems. A public water system must take actions to reduce the amount of lead in the water if more than 10 percent of the water samples have lead levels over 15 ppb. This is an action level; there is no safe level of lead in water. Obtaining a water sample that truly captures its potential lead level can be difficult, as ideally the faucet would not be used for 6 hours prior to sampling. For more information on lead in drinking water, see pages 3–4 of this report.

Multiple types of lead hazards were often identified for children. Multiple hazard types (paint/dust, soil, water and/or other) were tested for 354 children, and more than one hazard type was identified in 138 cases (39%). This suggests that it may be common for children with EBLLs to be exposed to multiple sources of lead contamination. Testing all possible sources as part of a comprehensive risk assessment, even after one hazard or type of hazard is identified, helps create a lead-safe environment for the lead-exposed child and other children in that environment.

For 77 children (20%), no current lead sources were identified through environmental testing. International exposure was suspected for 61 of these children. Recalled Wanabana products (see page 5) were determined to be a potential or probable lead source for five remaining cases, but products were not present/available for testing. In two cases, lead was known to be absorbed through ingestion or retained bullet fragments. The remaining children may have been exposed to lead prior to arriving in Minnesota or may have had transient lead exposure to an unidentified source. **Figure 9** illustrates the likely primary source of lead exposure for children who qualified for a risk assessment in 2023. In several cases an environmental risk assessment was not completed, but the likely lead source was determined through interviews.



#### Figure 9. Sources of Lead Exposure for Children under 18 years, 2023 (n=385)

# Adults

In adults, lead exposure can lead to increased risk for chronic diseases such as hypertension and kidney disease. The Adult Blood Lead Epidemiology and Surveillance (ABLES) program is an active surveillance program within the LHHP that follows up on EBLLs among adults in Minnesota and ascertains the source of lead exposure. This includes calling healthcare providers to determine the source of an adult's lead exposure, their employer information, job title, known non-occupational lead exposures, and pregnancy status. The National Institute for Occupational Safety and Health (NIOSH), CDC, and the State of Minnesota use a reference value of 5 mcg/dL in adults. MDH reports work-related blood lead levels of 25 mcg/dL or greater to the Department of Labor and Industry (DLI) so DLI can investigate the conditions that led to the EBLL. Adult lead testing is most common among people working in high-risk industries and pregnant people with either occupational or non-occupational risk factors for lead exposure.

The total number of BLL tests reported for adults in 2023 in Minnesota is presented in **Table 3**. There were 12,355 BLL tests performed in 2023 on 9,938 adults (aged  $\geq$  16 years). Of those 9,938 adults, 4,411 (44%) were men and 5,460 (55%) were women; 67 adults (1%) were of unknown gender. Pregnancy status was unreported too often for reliable estimates. Of adults tested, 10% had an EBLL of 5 mcg/dL or greater, and of those people, 93% were under 25 mcg/dL.

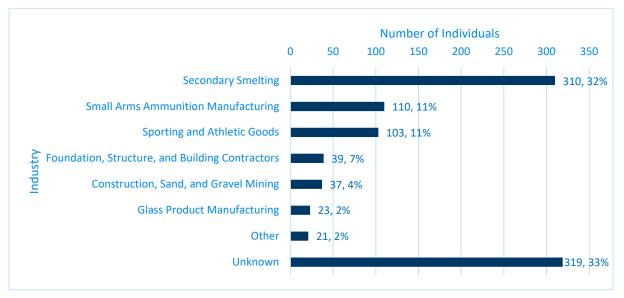
Although more women than men were tested during 2023, 90% of adults with an EBLL of at least 5 mcg/dL were men. This was likely due to more men than women working in industries and occupations with high risk for lead exposure. Of the 962 adults with BLLs 5 mcg/dL or greater, 701 (73%) were fully or partially due to occupational exposures, 6 (1%) were due to non-occupational exposures, and 254 (26%) were due to unknown exposures.

2023 Adult Blood Lead Data	BLL < 5 mcg/dL	BLL 5–9 mcg/dL	BLL 10–24 mcg/dL	BLL ≥ 25 mcg/dL	Total
Number of blood lead tests	9,651	882	1,698	124	12,355
Number of individuals tested	8,976	456	438	68	9,938
Occupational Exposure	1,026	294	346	61	1,721
Number of men tested	804	255	326	59	1,444
Number of women tested	176	31	18	2	227
Non-occupational exposure	0	1	2	3	6
Number of men tested	0	0	2	2	4
Number of women tested	0	1	0	1	2
Unknown exposure source	7,950	161	89	4	8,204
Number of men tested	2,752	127	79	4	2,962
Number of women tested	5,187	34	10	0	5,231

### Table 3. Blood Lead Levels among Tested Adult (Aged 16+) Minnesota Residents

#### 2023 BLOOD LEAD SURVEILLANCE REPORT

EBLLs caused by occupational exposures were analyzed and are reported in **Figure 10**. Together, the secondary smelting, small arms ammunition manufacturing, and sporting and athletic goods industries accounted for over 50% of known occupational exposures. Foundation/structure and building contractors, construction and sand/gravel mining, and glass product manufacturing together comprised another 10% of occupational exposures. Other occupational exposures included nonferrous metal foundries, painting, various types of contracting work, and police protection/national security. Among people with EBLLs from nonoccupational sources, shooting firearms as a hobby was the most common source, with retained bullets as the second most common source.



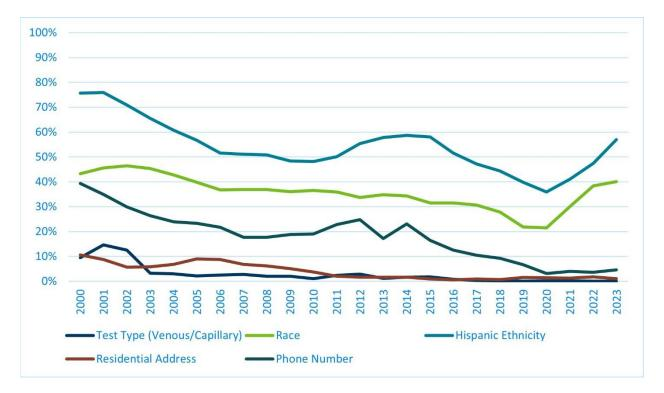
#### Figure 10. Work Related EBLLs (≥ 5 mcg/dL) by Industry, 2023

# **Evaluation of Data and LHHP**

MDH has been consistently improving the blood lead database through recent years. Improvements have been made in the completeness and timing of the data in the system. In addition, reevaluation of processes within the LHHP is ongoing to assess the use of resources and their value to stakeholders.

## **Completeness of Data**

Extensive efforts are made by MDH staff to ensure the completeness of data in MEDSS. This often involves contacting clinics and laboratories to obtain additional information when incomplete records are submitted to MDH, as well as monitoring submissions from laboratories to detect and remediate any missed submissions. These efforts have resulted in an improvement in the completeness of several variables that are necessary for both surveillance and case response functions of MEDSS. The test type (venous or capillary) has improved from being undocumented on nearly 10% of records in 2000 to less than 0.1% in 2023. Test type is used for case confirmation and initiation of environmental risk assessment services. The completeness of address and phone number fields have also improved substantially. These variables help local public health agencies contact families of lead-exposed children to provide public health services. Race and ethnicity would be useful for surveillance, to monitor disparities and identify high-risk populations, if the completeness were further improved. Unfortunately, increased use of reference laboratories has led to an uptick of missing information in recent years. (**Figure 11**).



#### Figure 11. Missing Data Elements in Blood Lead Records Sent to MDH by Year

## Timing of Data

The timing of the data entered into the blood lead database is measured by the time between a blood lead test, its submission to MDH, and its entry into MEDSS. The use of electronic reporting formats allows for greater efficiency in handling large numbers of records.

In 2023, there were 108,097 total blood lead tests reported to the LHHP, 95% of which were received electronically via secure data connection, encrypted email, or secure web downloads. Although the majority of test results were received electronically, there were still 4,912 results received by paper reporting through mail or fax. Electronic reporting significantly improves timeliness and requires less staff time for entry of records into MEDSS compared to paper reporting. The LHHP continues to work with laboratories to increase their capacity to submit results electronically. In recent years there has been a general upwards trend in the percentage of results received electronically by the LHHP. From 2022 to 2023, however, there was a slight uptick in paper reporting due to increased testing by clinics with point-of-care devices (**Figure 12**).

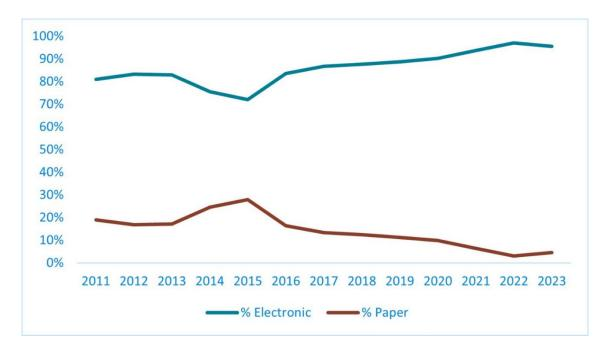


Figure 12. Percentage of Electronic and Paper Blood Lead Test Results by Year

# **Other Resources Available from LHHP**

The Lead Program maintains a <u>Lead (www.health.state.mn.us/lead)</u> webpage through the MDH website that provides lead education materials for providers, regulated parties, and the general public. This site contains numerous fact sheets in 15 languages, a list of "frequently asked questions," all publications and reports (including guidelines for screening children and pregnant women, case management, and clinical treatment in children), and links to many external lead resources.

#### **M-CLEAN**

The Minnesota Collaborative Lead Education and Assessment Network (M-CLEAN) is a workgroup that meets twice a year to discuss various sources of lead exposure, prevention initiatives, and legislative developments. Membership is open to all interested stakeholders. Organizations that typically participate in M-CLEAN include MDH, local public health agencies, other governmental agencies, community action agencies, nonprofit organizations, and industry groups. More information on M-CLEAN meetings can be found at Lead Poisoning Prevention: M-CLEAN (Minnesota Collaborative Lead Education and Assessment Network) (https://www.health.state.mn.us/communities/environment/lead/prof/mclean.html). The M-CLEAN webpage also contains a link to subscribe to the Lead Hot Topics newsletter.

### Lead Hazard Reduction Grant

MDH has been awarded a \$3.6 million grant from the U.S. Department of Housing and Urban Development (HUD) to fund work protecting families from lead and other household hazards in southeastern Minnesota. MDH will deliver these services in partnership with the City of Rochester and local community organizations in Dodge, Fillmore, Freeborn, Goodhue, Houston, Mower, Olmsted, Rice, Steele, Wabasha and Winona counties. The grant period runs until November 2027.

According to MDH data, southeastern Minnesota has higher rates of EBLLs in children compared with the state average. Factors contributing to these higher rates include the region's high percentage of older homes painted with lead-based paint, its relatively high proportion of low-income families, and the region's shortage of newer housing for its growing population. Many families living in older homes are unable to afford to maintain or rehabilitate them, exposing children to lead dust and other hazards.

The grant prioritizes connecting families whose children already have EBLLs to lead hazard reduction resources, but also provides primary prevention to families whose children have not yet had EBLLs. This work aligns with MDH's goal and its ongoing CDC-supported initiatives to advance health equity by eliminating exposure to lead hazards in the homes of low-income Minnesota families.

## Swab Team Services Grants

MDH has collaborated with community partners through Swab Team Services Grants since 2006. The grants are authorized under Minnesota Statutes 144.9512.

MDH's Swab Team Services Grant provides nonprofit organizations with funding to:

- Increase the screening of children under six years and pregnant people to identify EBLLs in populations at high risk for lead exposure
- Plan, implement, and execute successful lead screening events in communities with high lead exposure
- Provide education and outreach services when an EBLL is identified
- Provide swab team services to protect populations from identified lead hazards in their residences

Organizations funded by the Swab Team Services Grants during 2023 were Sustainable Resources Center in Minneapolis, East Side Neighborhood Development Company (ESNDC) in St. Paul, and Community Action Duluth.

### **Healthy Homes Information**

In addition to lead exposure prevention responsibilities, the LHHP at MDH administers the Healthy Homes Program. This program distributes \$240,000 per year in grants to local agencies and organizations as authorized by Minnesota Statutes 144.9513, which defined healthy housing and established healthy housing grants. These grants address lead, asthma, radon, injuries, smoking, excessive moisture/mold, pests, carbon monoxide, fire hazards, and other home-related health hazards. Additional information on the Healthy Homes Program and grants can be found at <u>Healthy Homes Minnesota</u>

(https://www.health.state.mn.us/communities/environment/healthyhomes/hhgrant.html).

## **Further Lead Information**

More information about lead exposure prevention in Minnesota is available at the <u>MDH Lead</u> (<u>https://www.health.state.mn.us/lead</u>) program website or by calling 651-201-4620.

# References

- CDC. (2009). Recommendations for Blood Lead Screening of Medicaid-Eligible Children Aged 1-5 Years: and Updated Approach to Targeting a Group at High Risk. *Morbidity and Mortaility Weekly Report*, 58. Retrieved from https://www.cdc.gov/mmwr/preview/mmwrhtml/rr5809a1.htm
- CDC. (2013). Blood Lead Levels in Children Aged 1-5 Years United States, 1999-2010. *Morbidity* and Mortality Weekly Report, 245-248. Retrieved from https://www.cdc.gov/mmwr/preview/mmwrhtml/mm6213a3.htm
- CDC. (2021, October 27). *Blood Lead Reference Value*. Retrieved from Childhood Lead Poisoning Prevention: https://www.cdc.gov/nceh/lead/data/blood-lead-reference-value.htm
- CDC. (2021, October 27). *Standard Surveillance Definitions and Classifications.* Retrieved from Childhood Lead Poisoning Prevention: https://www.cdc.gov/nceh/lead/data/definitions.htm
- CDC. (2021, June). Steps for Collecting Fingerstick Blood Samples in Micro-Vials for Lead Testing. Retrieved from Centers for Disease Control and Prevention: https://www.cdc.gov/biomonitoring/pdf/Lead\_Fingerstick\_Poster-508.pdf
- Teye, S. O., Yanosky, J. D., Cuffee, Y., Weng, X., Luquis, R., Farace, E., & Wang, L. (2021). Exploring Persistent Racial/Ethnic Disparities in Lead Exposure amoung American Children aged 1-5 Years: Results from NHANES 1999-2016. International Archives of Occupational and Environmental Health, 723-730.
- Wang, A., Rezania, Z., Haugen, K. M., Baertlein, L., & Yendell, S. J. (2019). Screening for Elevated Blood Lead Levels: False-Positive Rates of Tests on Capillary Samples, Minnesota, 2011-2017. Journal of Public Health Management and Practice, S44-S50.
- Yendell, S. J., Janowiak, D., Yannarelly, J., Rezania, Z., Haugen, K. M., Yang, D., . . . Surdo, P. (2022). Tackling the Lead Gremlins: A Response to Take-Home Lead Exposure in a Minnesota Industrial Facility, 2019. *American Journal of Public Health*, S655-S657.
- Zabel, E. W., Smith, M. E., & O'Fallon, A. (2008). Implementation of CDC Refugee Blood Lead Testing Guidelines in Minnesota. *Public Health Reports*, 111-116. Retrieved from https://pubmed.ncbi.nlm.nih.gov/18457063/
- Zartarian, V., Xue, J., Tornero-Velez, R., & Brown, J. (2017). Children's Lead Exposure: A Multimedia Modeling Analysis to Guide Public Health Decision-Making. *Environmental Health Perspectives*, 111-123. Retrieved from https://ehp.niehs.nih.gov/doi/10.1289/EHP1605